Toolkit Contents



Signage

These symbol-supported signs can be used to help support wayfinding and personal care around a socially distanced school environment,

Washing Your Hands Poster This easy-to-follow poster can be used to start conversations with children and young people about hand washing and personal hygiene. It can be placed next to a sink to show them the correct procedure for washing their hands.

Visual Timetable Support structure, routine and reduce anxiety with this Visual Timetable, designed for use at the front of the classroom to detail a sequence of activities.

Labels

Support independence in the classroom with symbolised Tray Labels that help emergent readers find the resources required for activities.

All About Me Activity

An ideal icebreaker for the start of the new school year. This activity starts discussions and allows children to get to know one another.

How Am I Feeling?

This set of symbol flashcards help give children and young people the words they need to communicate how they are feeling. Use the cards as a poster or laminate the individual cards and attach them to a key-chain or lanyard to create a handy portable visual support.

Managing Emotions

The past few months have been confusing and unsettling for everyone. Managing your emotions in unsettling times can be difficult. This chart helps children and young people acknowledge how they are feeling and suggests appropriate ways they can help manage these emotions.



Toolkit Contents



Reward Chart

Getting ready for any new term can be challenging for many children and young people. Setting targets and rewards for achieving them is a great way of motivating and rewarding positive behaviour.

Core Vocab Board

A Core Vocabulary board is a set of highly useful single words that can be used alone or in combination to communicate for a range of purposes on countless topics with a wide variety of communication partners. Use the chart included in this set to communicate with your child about the changes that are due to happen over the coming weeks.

High Frequency Words

High Frequency Words (or Phonics Tricky Words), can be difficult for beginner readers to read as they are yet to come across some of the spellings and graphemes contained in them. This symbolised High Frequency Word mat will help your pupils to achieve the objectives of the DFE Letters and Sounds program.

Medium Frequency Words

Medium Frequency Words (or Phonics Tricky Words), can be difficult for emergent readers to read as they are yet to come across some of the spellings and graphemes contained in them. This symbolised Medium Frequency Word mat will help your pupils to achieve the objectives of the DFE Letters and Sounds program.

Maths Mat

This handy symbol supported Maths Mat features a helpful number square, number-line, common shapes and times tables up to 12.


Make Your Own Visual Supports

Information on how you can make your own visual supports using over 18,000 Widgit Symbols and 100s of editable templates. Free trials are available with plans starting from as little as £6 per month.










2 metres apart










No entry







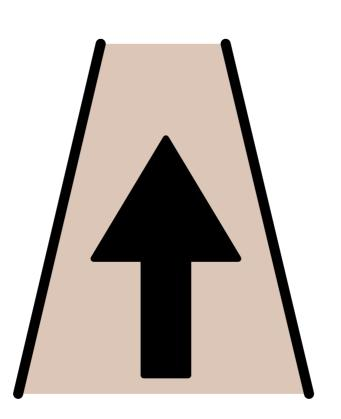


Social distancing







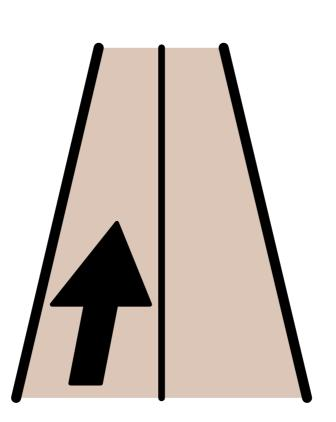


One way







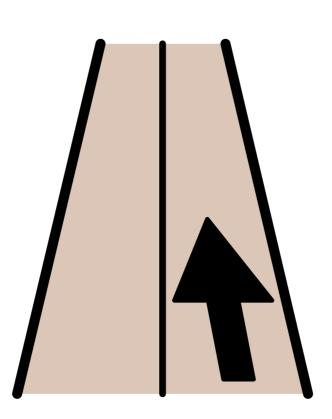


Keep left







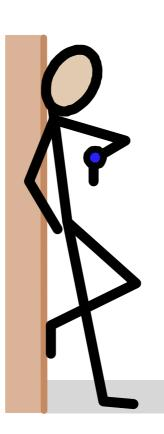


Keep right









Wait here









Do not touch









Wash hands









Hand sanitiser



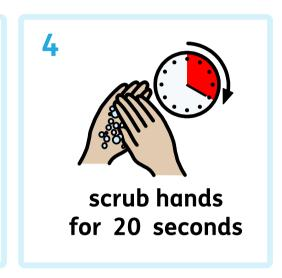




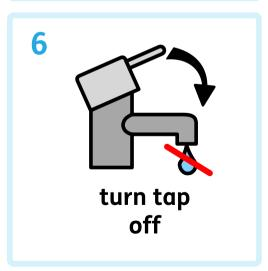























Back To School: Visual Timetable Page 1 of 15









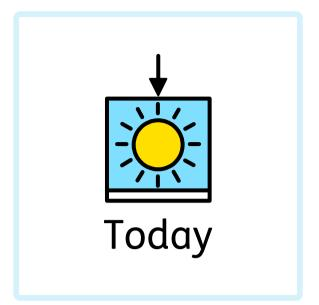





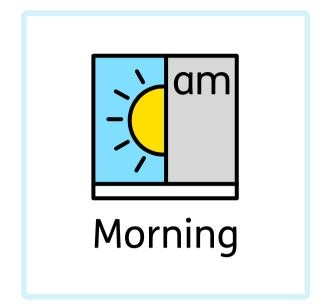





Back To School: Visual Timetable Page 2 of 15









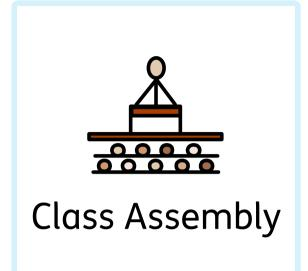










Back To School: Visual Timetable Page 3 of 15


















Back To School: Visual Timetable Page 4 of 15









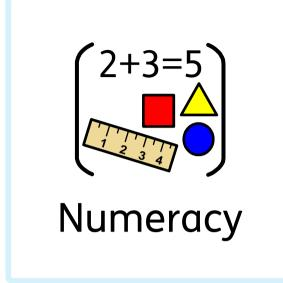











Back To School: Visual Timetable Page 5 of 15
















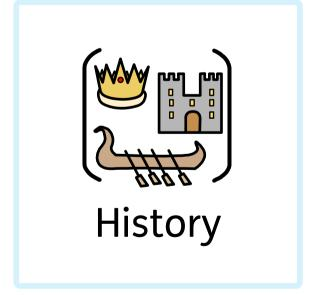



Back To School: Visual Timetable Page 6 of 15

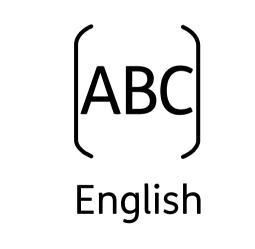








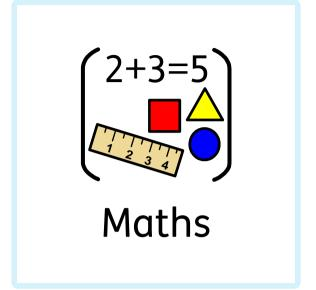










Back To School: Visual Timetable Page 7 of 15















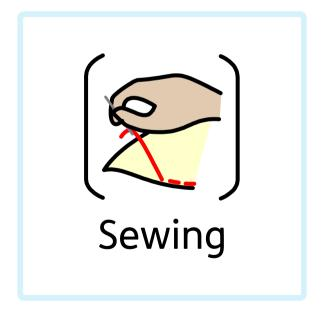


Back To School: Visual Timetable Page 8 of 15




















Back To School: Visual Timetable Page 9 of 15









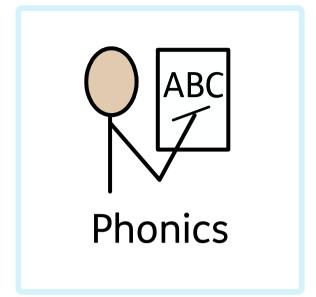




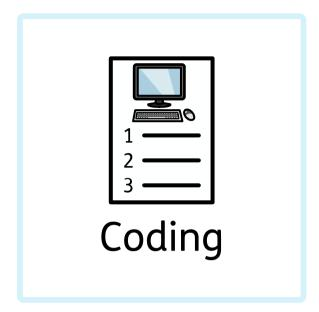





Back To School: Visual Timetable Page 10 of 15












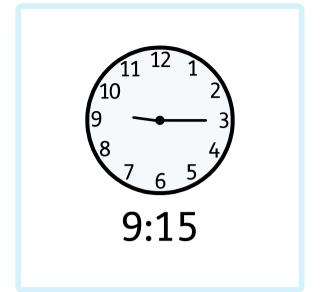









Back To School: Visual Timetable Page 11 of 15























Back To School: Visual Timetable Page 12 of 15























Back To School: Visual Timetable Page 13 of 15










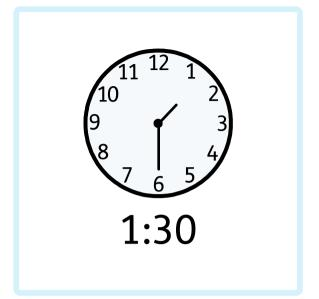








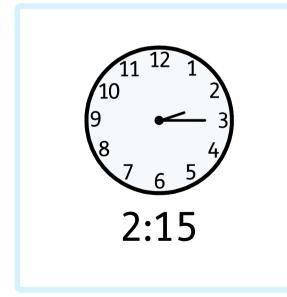



Back To School: Visual Timetable Page 14 of 15

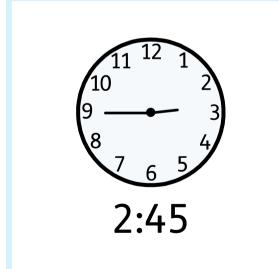











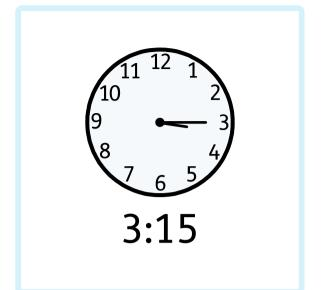









Back To School: Visual Timetable Page 15 of 15

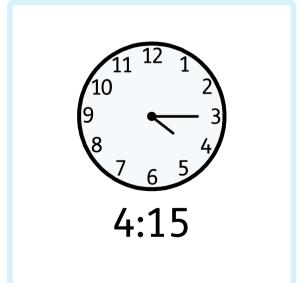








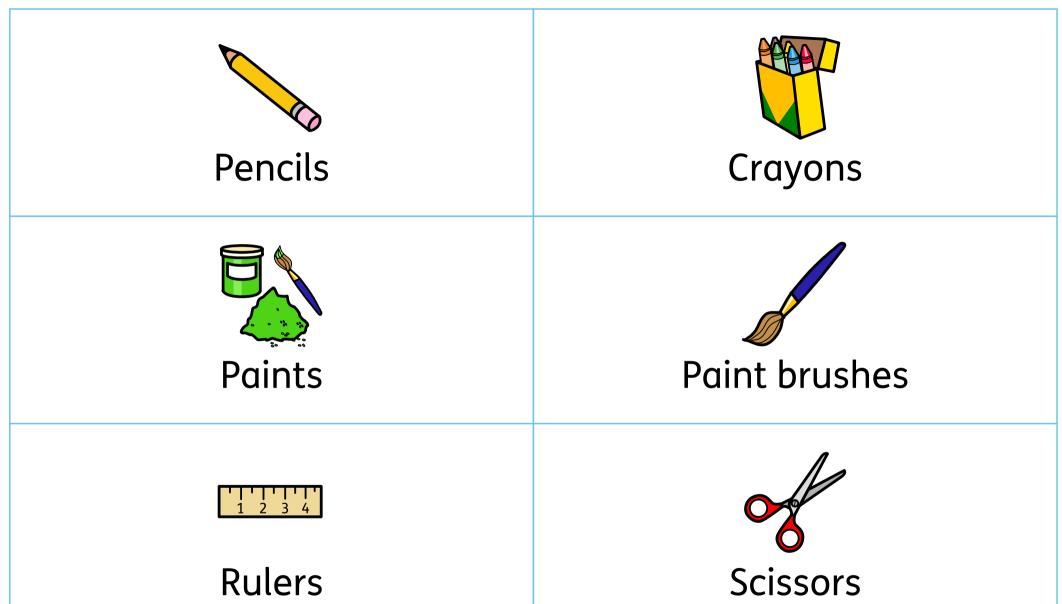








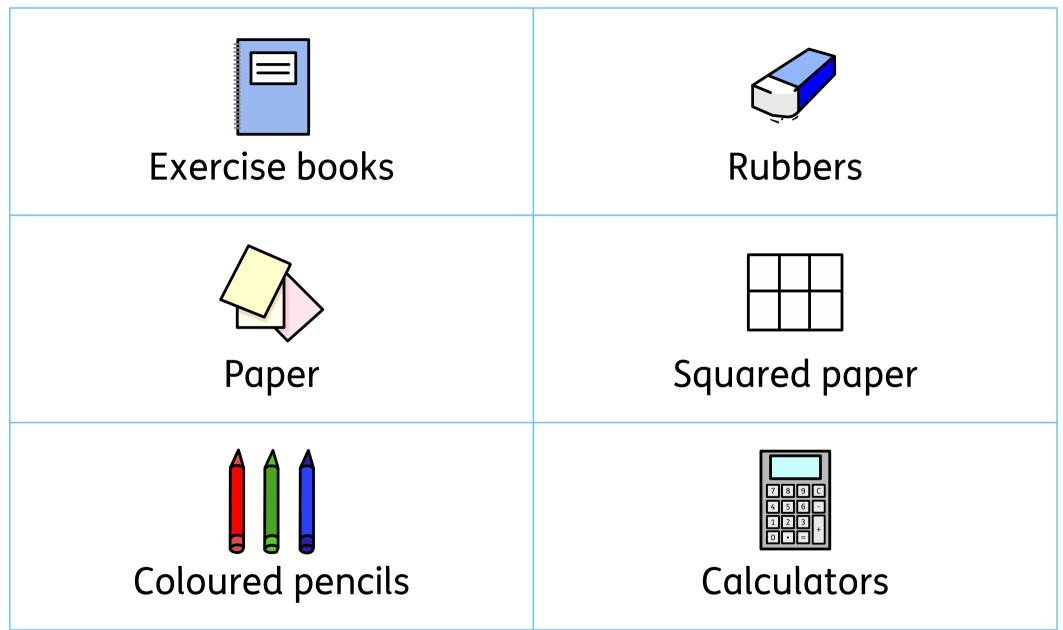
Back To School: Labels Page 1 of 5







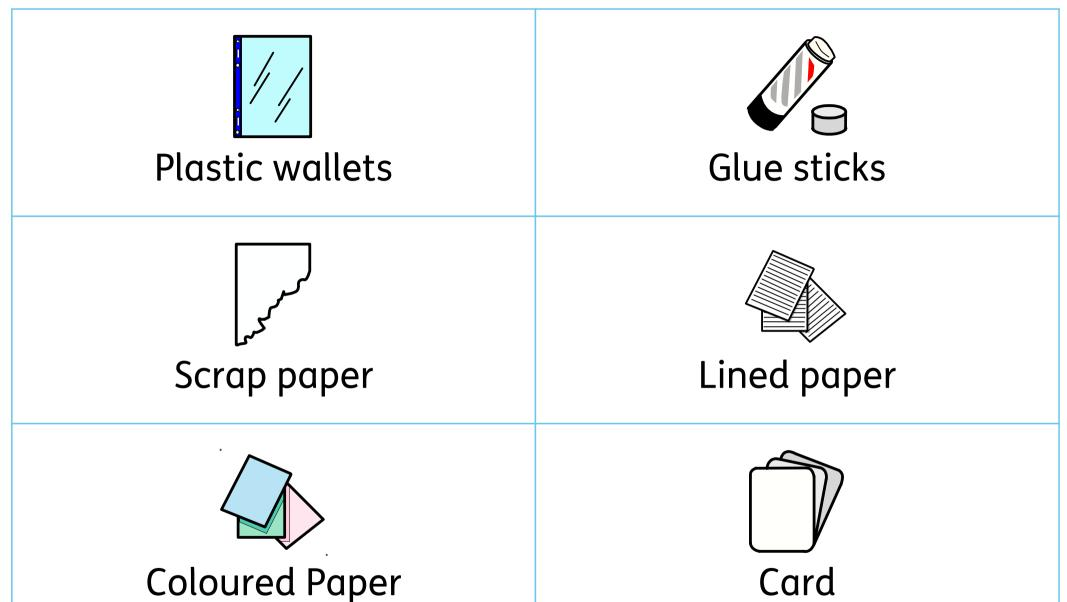
Back To School: Labels Page 2 of 5







Back To School: Labels Page 3 of 5







Back To School: Labels Page 4 of 5





Printer



Store cupboard



Line guides






Lunch boxes





Back To School: Labels Page 5 of 5







White board













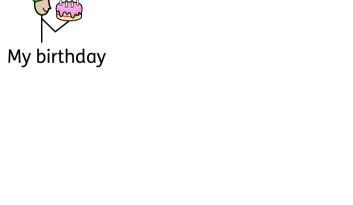




























My favourite colour





My favourite





food

My favourite









CK 70 CHOO



am I

feeling?









Нарру

Sad

Excited

Worried



Confused



Angry




Tired



Bored




embarrassed



OK



Scared



calm













Sometimes

feel sad.









Sometimes

feel angry.









It's



different emotions.







I can try

feel better. and









Activities can

help




me feel better.




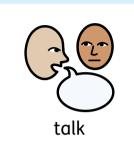
rest







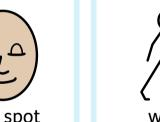




























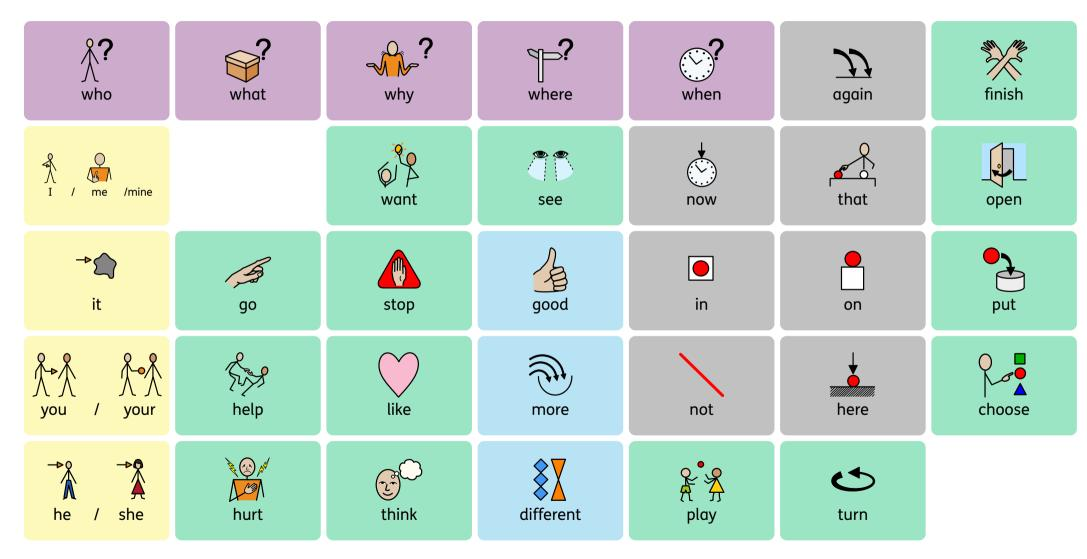


















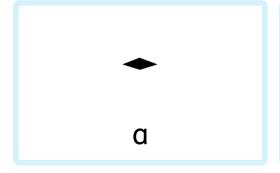



First Group

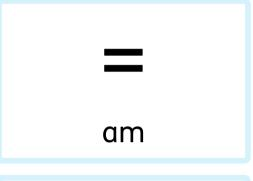
high frequency

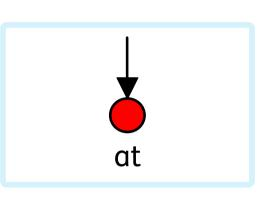
words

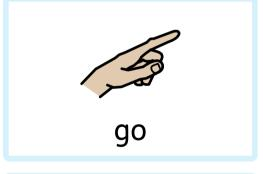





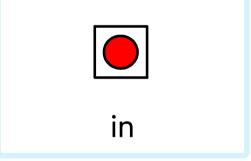




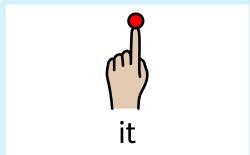







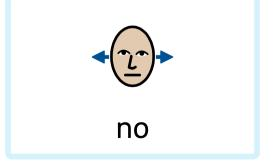




















First Group

high frequency

words

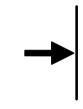




of




on

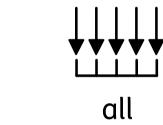


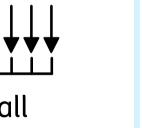
to



up










and




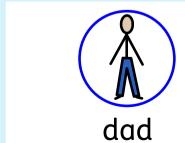
are



big















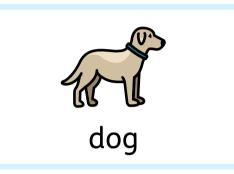
First Group

high frequency


words



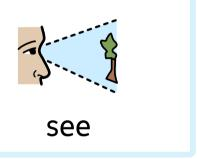




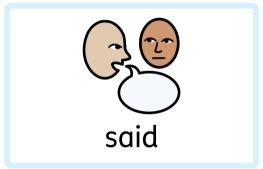





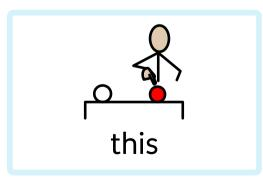


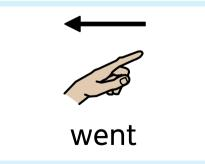


















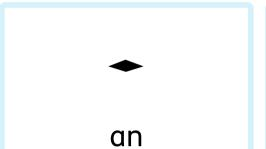


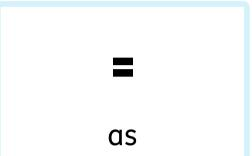


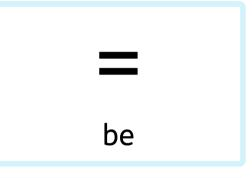
high frequency

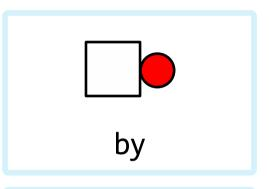
words

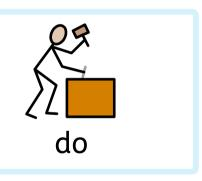




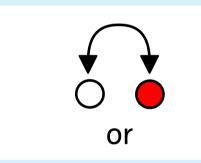


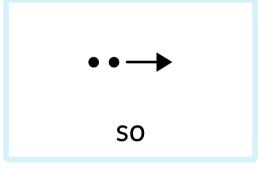





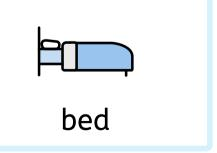





















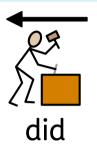




high frequency

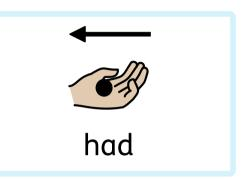
words

















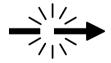
her



him








how



man



may



new









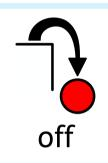
high frequency

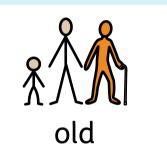
words

CK COO CHOO



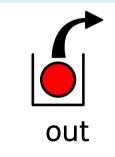


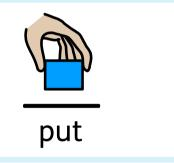




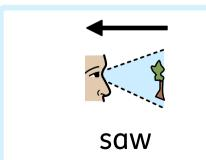
1 one

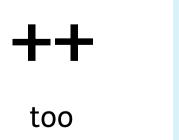























high frequency

words

CK TO CHOOL TO CHOOL



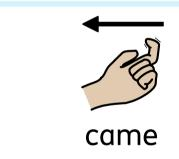






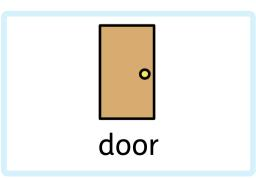


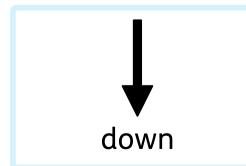


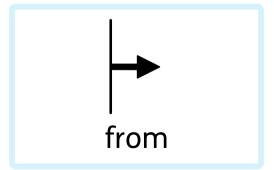




















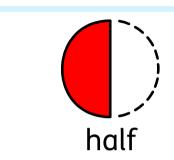
high frequency

words







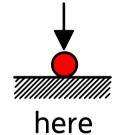





have




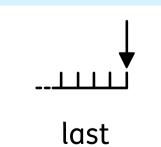
























high frequency

words








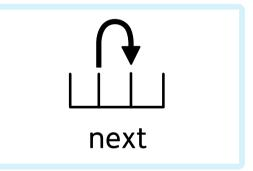




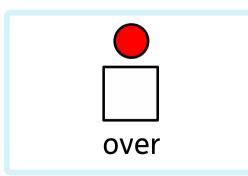


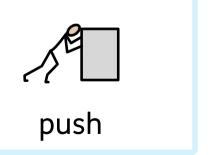


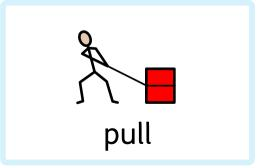
















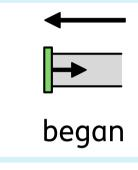


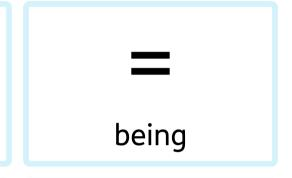













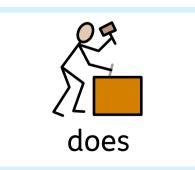




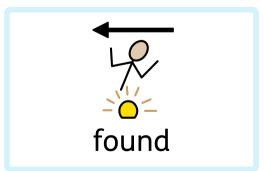




















frequency words





goes




gone



heard



I'm





knew

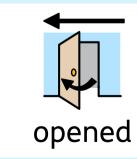


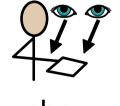
know



leave







show



started







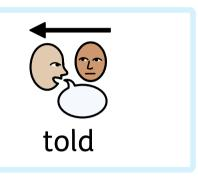


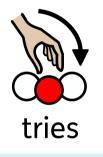










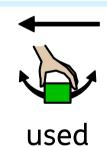





turn



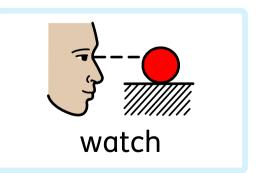
turned



















frequency words






write

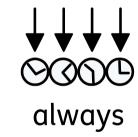


woke




why







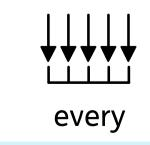
any

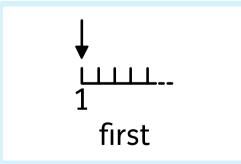


before















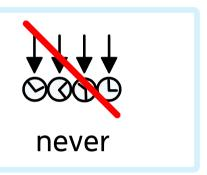




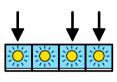






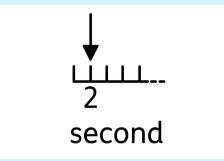


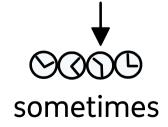




often

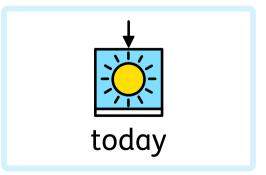












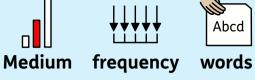




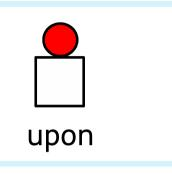


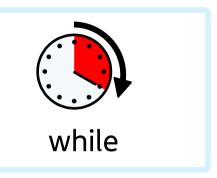







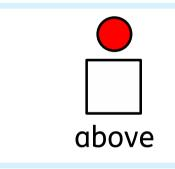


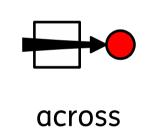




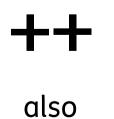




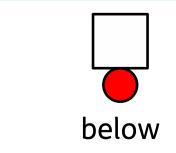


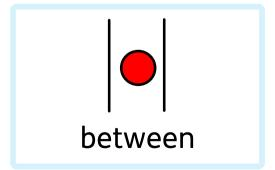












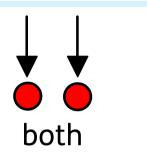







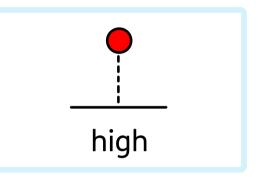




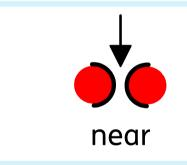


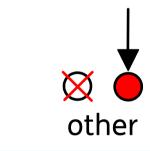


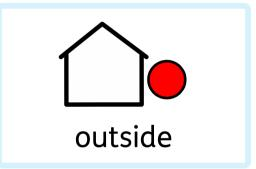








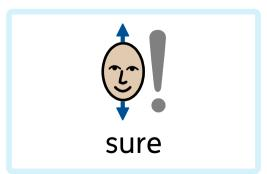




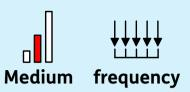






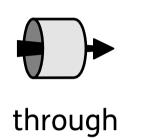




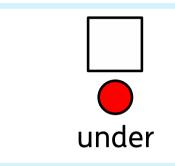













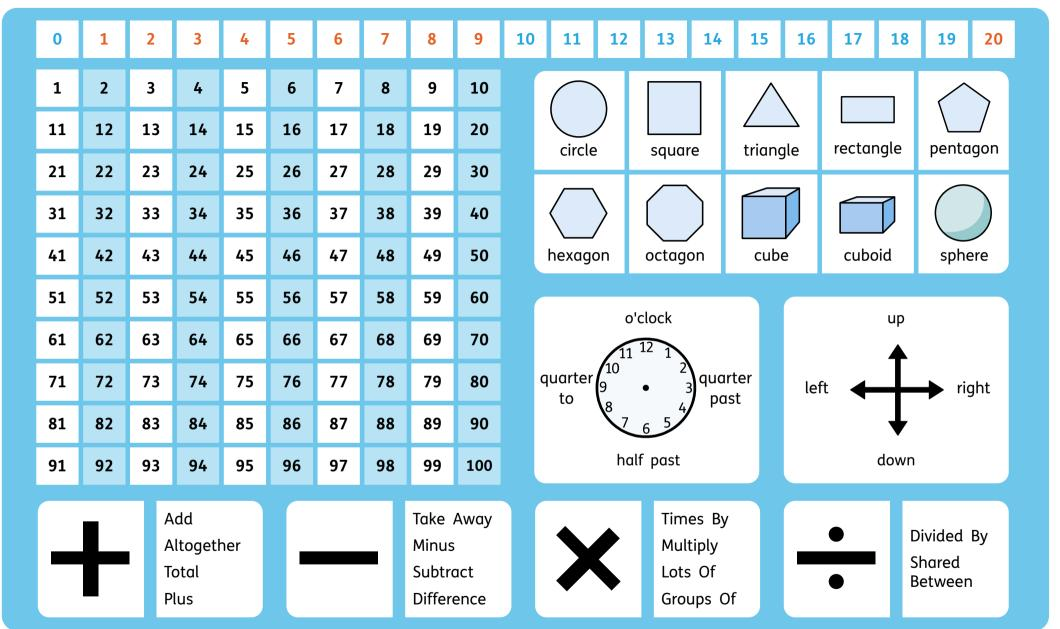








Back To School: Maths Mat Page 1 of 2







Back To School: Maths Mat Page 2 of 2

1	2	3	4	5
1 x 0 = 0 1 x 1 = 1 1 x 2 = 2 1 x 3 = 3 1 x 4 = 4 1 x 5 = 5 1 x 6 = 6 1 x 7 = 7 1 x 8 = 8	2 x 0 = 0 2 x 1 = 2 2 x 2 = 4 2 x 3 = 6 2 x 4 = 8 2 x 5 = 10 2 x 6 = 12 2 x 7 = 14 2 x 8 = 16	3 x 0 = 0 3 x 1 = 3 3 x 2 = 6 3 x 3 = 9 3 x 4 = 12 3 x 5 = 15 3 x 6 = 18 3 x 7 = 21 3 x 8 = 24	4 x 0 = 0 4 x 1 = 4 4 x 2 = 8 4 x 3 = 12 4 x 4 = 16 4 x 5 = 20 4 x 6 = 24 4 x 7 = 28 4 x 8 = 32	5 x 0 = 0 5 x 1 = 5 5 x 2 = 10 5 x 3 = 15 5 x 4 = 20 5 x 5 = 25 5 x 6 = 30 5 x 7 = 35 5 x 8 = 40
1 x 9 = 9 1 x 10 = 10 1 x 11 = 11 1 x 12 = 12	2 x 9 = 18 2 x 10 = 20 2 x 11 = 22 2 x 12 = 24	3 x 9 = 27 3 x 10 = 30 3 x 11 = 33 3 x 12 = 36	4 x 9 = 36 4 x 10 = 40 4 x 11 = 44 4 x 12 = 48	5 x 9 = 45 5 x 10 = 50 5 x 11 = 55 5 x 12 = 60
7	8	9	10	11
7 x 0 = 0 7 x 1 = 7 7 x 2 = 14 7 x 3 = 21	8 x 0 = 0 8 x 1 = 8 8 x 2 = 16 8 x 3 = 24	9 x 0 = 0 9 x 1 = 9 9 x 2 = 18 9 x 3 = 27	10 x 0 = 0 10 x 1 = 10 10 x 2 = 20 10 x 3 = 30	11 x 0 = 0 11 x 1 = 11 11 x 2 = 22 11 x 3 = 33

9

9

9

9

9

9

9

9

9

x 4 = 12 x 5 = 15 x 6 = 18 x 7 = 21 x 8 = 24 x 9 = 27 x 10 = 30 x 11 = 33 x 12 = 36	4 x 4 = 16 4 x 5 = 20 4 x 6 = 24 4 x 7 = 28 4 x 8 = 32 4 x 9 = 36 4 x 10 = 40 4 x 11 = 44 4 x 12 = 48	5 x 4 = 20 5 x 5 = 25 5 x 6 = 30 5 x 7 = 35 5 x 8 = 40 5 x 9 = 45 5 x 10 = 50 5 x 11 = 55 5 x 12 = 60	6 x 4 = 24 6 x 5 = 30 6 x 6 = 36 6 x 7 = 42 6 x 8 = 48 6 x 9 = 54 6 x 10 = 60 6 x 11 = 66 6 x 12 = 72
9 x 0 = 0	10 10 x 0 = 0	11 11 x 0 = 0	12 12 x 0 = 0
x 1 = 9 x 2 = 18	$10 \times 1 = 10$	11 x 1 = 11	12 x 1 = 12
x = 2 - 18 x = 3 = 27	10 x 2 = 20 10 x 3 = 30	11 x 2 = 22 11 x 3 = 33	12 x 2 = 24 12 x 3 = 36
x 4 = 36	$10 \times 4 = 40$	$11 \times 4 = 44$	12 x 4 = 48
x = 5 = 45	$10 \times 5 = 50$	$11 \times 5 = 55$	12 x 5 = 60
x 6 = 54 x 7 = 63	10 x 6 = 60 10 x 7 = 70	11 x 6 = 66 11 x 7 = 77	12 x 6 = 72 12 x 7 = 84
x = 72	$10 \times 7 \times 70$ $10 \times 8 = 80$	11 x 7 7 7 7 11 x 8 = 88	12 x 7 = 96
x 9 = 81	$10 \times 9 = 90$	$11 \times 9 = 99$	12 x 9 = 108
x 10 = 90	$10 \times 10 = 100$	$11 \times 10 = 110$	12 x 10 = 120
x 11 = 99	10 x 11 = 110	11 x 11 = 121	12 x 11 = 132
x 12 = 108	10 x 12 = 120	11 x 12 = 132	12 x 12 = 144



 $7 \times 4 = 28$

 $7 \times 5 = 35$

 $7 \times 6 = 42$

 $7 \times 7 = 49$

 $7 \times 8 = 56$

 $7 \times 9 = 63$

 $7 \times 10 = 70$

 $7 \times 11 = 77$

 $7 \times 12 = 84$



6

6 x 0 = 0 6 x 1 = 6 6 x 2 = 12 6 x 3 = 18

 $8 \times 4 = 32$

 $8 \times 5 = 40$

 $8 \times 6 = 48$

 $8 \times 7 = 56$

 $8 \times 8 = 64$

 $8 \times 9 = 72$

 $8 \times 10 = 80$

 $8 \times 11 = 88$

 $8 \times 12 = 96$





Our titles come with over 18,000 Widgit Symbols and 100s of editable templates which can be used in any environment including classrooms, healthcare settings or at home to create a variety of symbol materials and visual supports.



With access to 100s of editable templates and a range of powerful design features, InPrint 3 is the perfect tool to create visual supports and learning materials.

Click here for a free 21-day trial



Create visual, communication and learning supports in your web browser using 100s of easy-to-use templates. No installation or updating required.

Click here for a free 21-day trial



Take a look at the kinds of materials created and shared by the Widgit community of teachers, parents and professionals on our Instagram page.

Take a look

