

Website: Telephone: Email: www.widgit.com/support 01926 333680 support@widgit.com

Widgit Online Extras

Save time with Widgit Online's ready-made symbol resource packs available in the **Extras** section of Widgit Online. These packs are developed to suit a range of activities and needs and are available to purchase and add to your account at any time. Some account types come with additional symbol resources already included.

You can also access some example files and purchase the **Dual Language Feature** here.

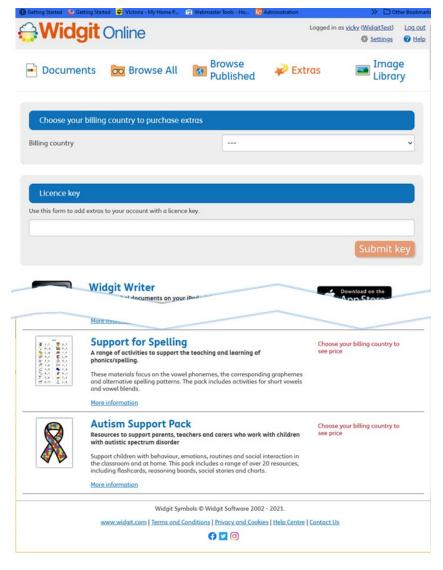
Where to Access

To find your **Extras** click on the **star** in the main menu:



The Extras Page

All **Extras** that are available to you are listed on this page. See the next page of this guide for more details.



Before You Begin

Please ensure that you have set your billing country (your options will be restricted until you do this – not all resources are available in all countries:

Choose your billing country to see price		
country to purchase extras		
	United Kingdom	~
	country to purchase extras	country to purchase extras

If You Have a Licence Key

If you have a licence key for an extra that you have pre-ordered add this here, and click Submit:

Licence key	
Ise this form to add extras to your account with a licence key.	
	Submit key

Widgit Writer

Widgit Writer is an iPad App that can be linked to your Widgit Online account. Click the More information link to discover more:

		l
Ξ		

Widgit Writer Create symbol documents on your iPad with this new app that integrates with your Widgit Online account for free Widgit Writer is a simple, easy-to-use app that lets you create symbol-supported documents on your iPad. Read documents out loud with the iPad's

speech voice. Back up your documents and view them as PDFs in Widgit Online

Ľ	App	

Widgit Online Example Files

We have provided some free-of charge example files to help you to get started.

1. Click the button to install



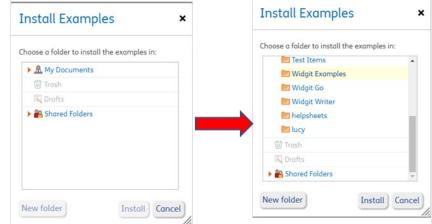
More information

Install Examples Widgit Online Example Files A collection of great ideas which teachers and parents can use to create their own resources. This collection includes examples which support the teaching of literacy, language and communication in Key Stage 1 and 2. In addition, there are also examples to reduce anxiety and encourage positive behaviour in school or at

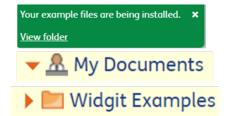
More information



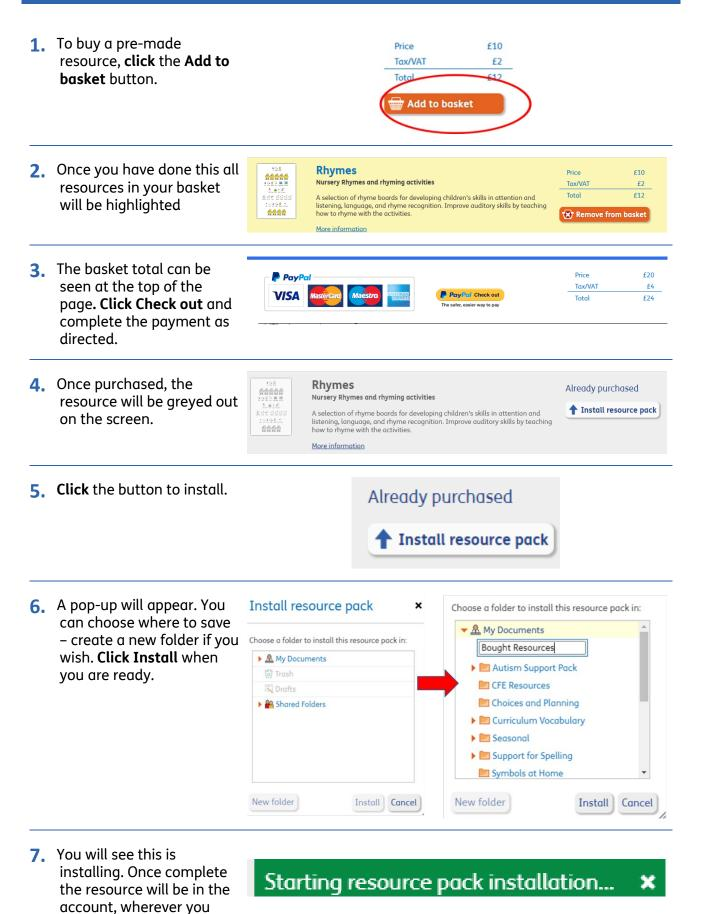
2. A pop-up will appear. You can choose where to save - create a new folder if you wish. Click Install when you are ready.



3. You will see a pop-up to confirm the files are being installed. The Examples will now be available for you to access.



Buy and Install Pre-Made Resources



saved it.

Buy and Install the Dual Language Feature Pack

The Dual Language Feature Pack allows you to use templates which can display text in 2 languages. This is a paid for Extra.

- **1.** If you have been sent a key for Dual Language (for example if you purchased it at the same time as your subscription), apply it here.
- 2. If you already have an account and wish to buy the Dual Language Feature pack, click to Add to basket



Marcod leorn Templates that display two languages – ideal for EAL, MFL and regional Tax/VAT £3 languages Þ ÷ Total £18 Quickly create dual language resources using this template pack. Use the instant translation to immediately insert another language, saving you hours of lesson preparation. With over 60 languages to choose from, making EAL or MFL resources has never been so easy. speck 🖬 Add to 🥊 PayPal

£15

Dual Language Feature Pack

- 3. The basket total can be seen at the top of the page. Click Check out and complete the payment as directed.
- 4. Once purchased the feature will be switched on. The Dual Language Templates are now active on your account



