

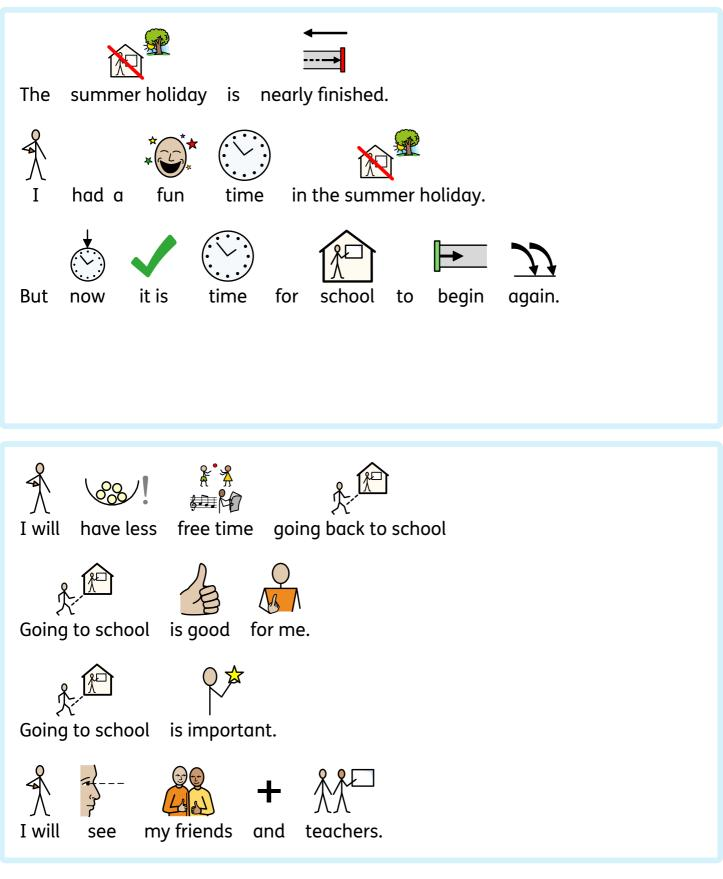


Social Stories	Social Stories are a good way to prepare your child for changes and new experiences. They can help to reduce anxiety and encourage a positive response to changes in structure and routine. Use these Social Stories on returning to School to begin discussions on what school may be like in September				
School Day Planner	Support structure, routine and reduce anxiety with this purpose made planner. You can add your own times to the planner and select from the appropriate activities to make a bespoke and personalised chart.				
Items I Need For School	Every child needs to be prepared for the return to school in September. This board allows you to cut out and utilise the relevant items as a reminder of what needs to be taken into school. The board can help support independence and generate a sense of self reliance and responsibility.				
Maths Mat	This handy symbol supported Maths Mat features a helpful number square, number-line, common shapes and times tables up to 12.				
Science Experiment	Help children to begin thinking cognitively again after the summer holiday, with this easy to set up and resource experiment. Challenge prediction and observation skills ready for September.				
Managing emotions	Managing emotions can be difficult. This chart helps children and young people acknowledge how they are feeling and suggests appropriate ways they can help manage these emotions.				
Reward Chart	Getting ready for any new term can be challenging for many children and young people. Setting targets and rewards for achieving them is a great way of motivating and rewarding positive behaviour.				
Core Vocab Board	A Core Vocabulary board is a set of highly useful single words that can be used alone or in combination to communicate for a range of purposes on countless topics with a wide variety of communication partners. Use the chart included in this set to communicate with your child about the changes that are due to happen over the coming weeks.				





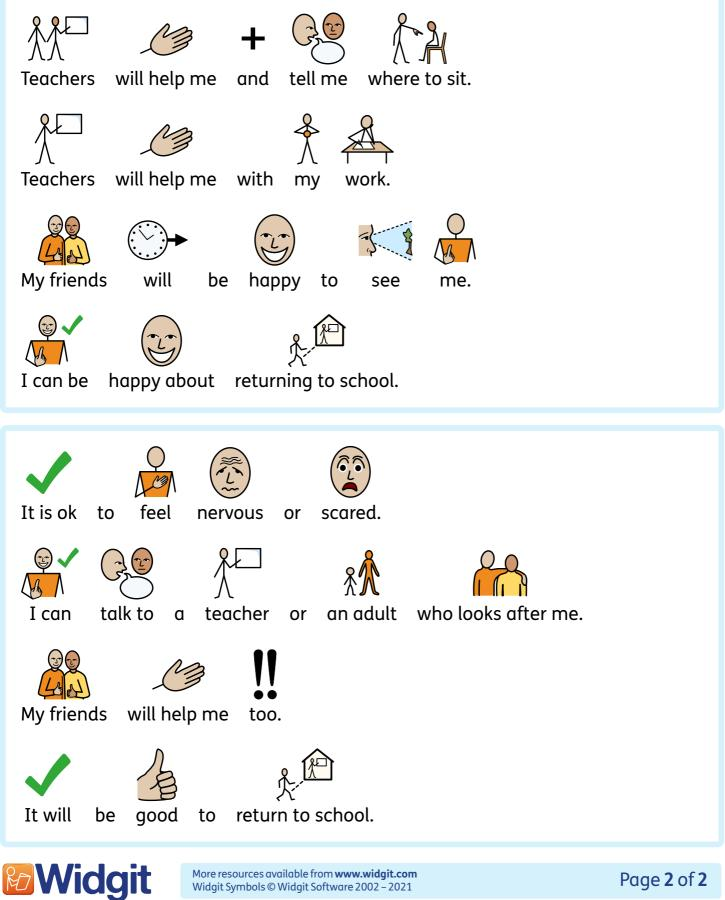













Widgit Symbols © Widgit Software 2002 - 2021

Page 2 of 2

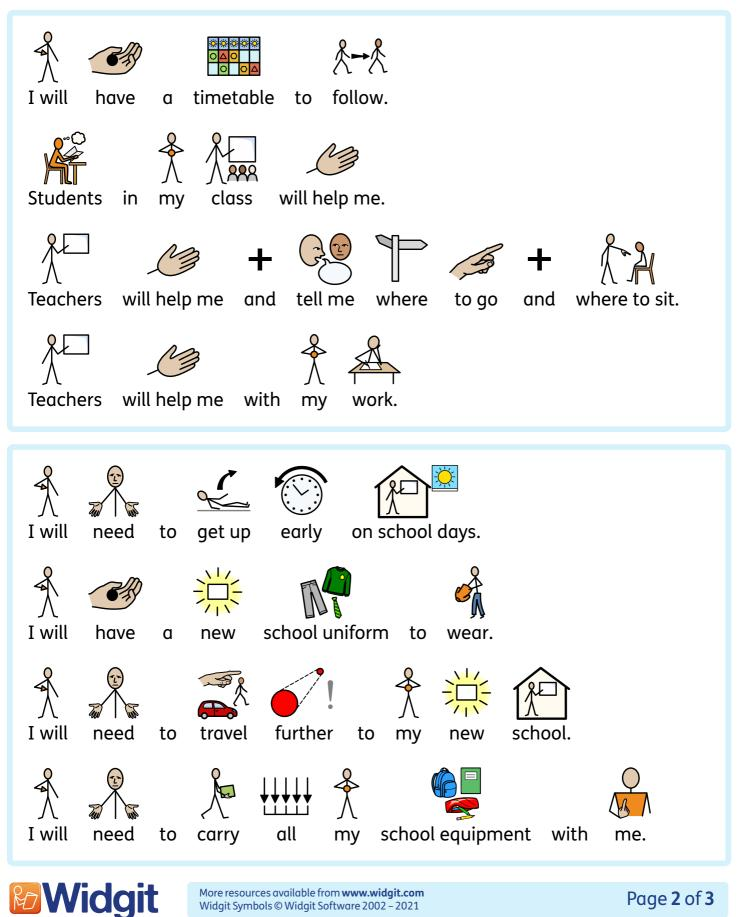










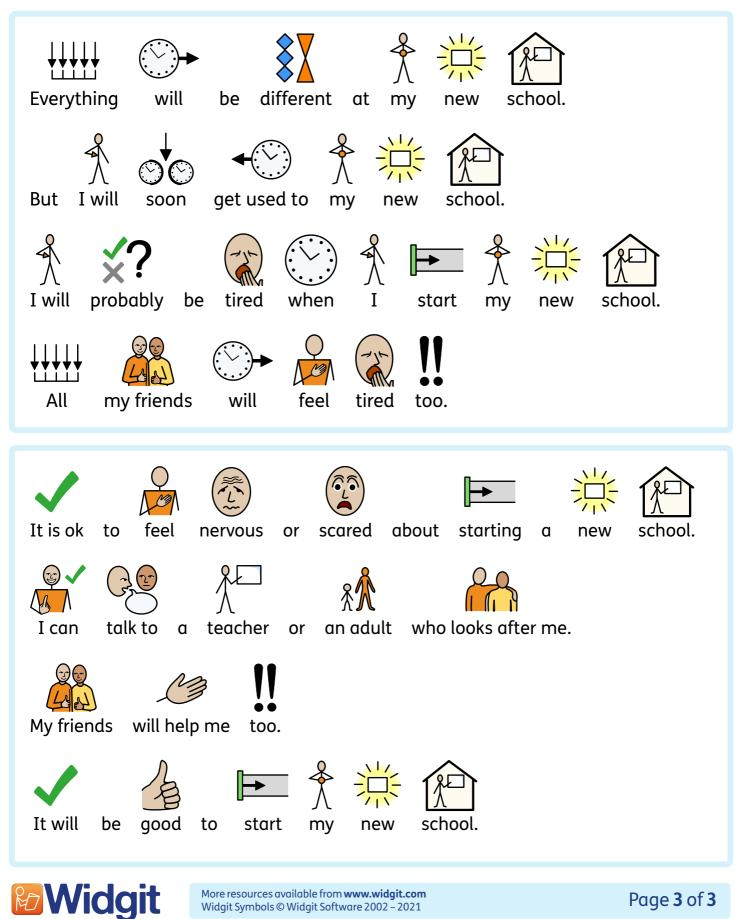




Page 2 of 3










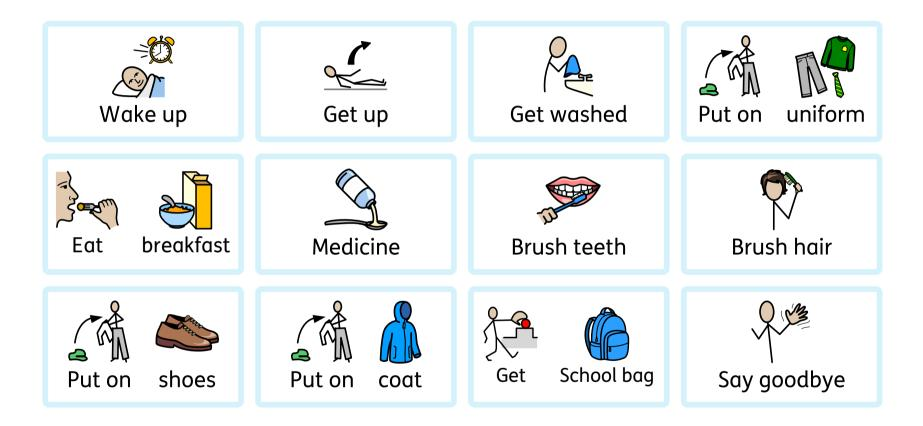










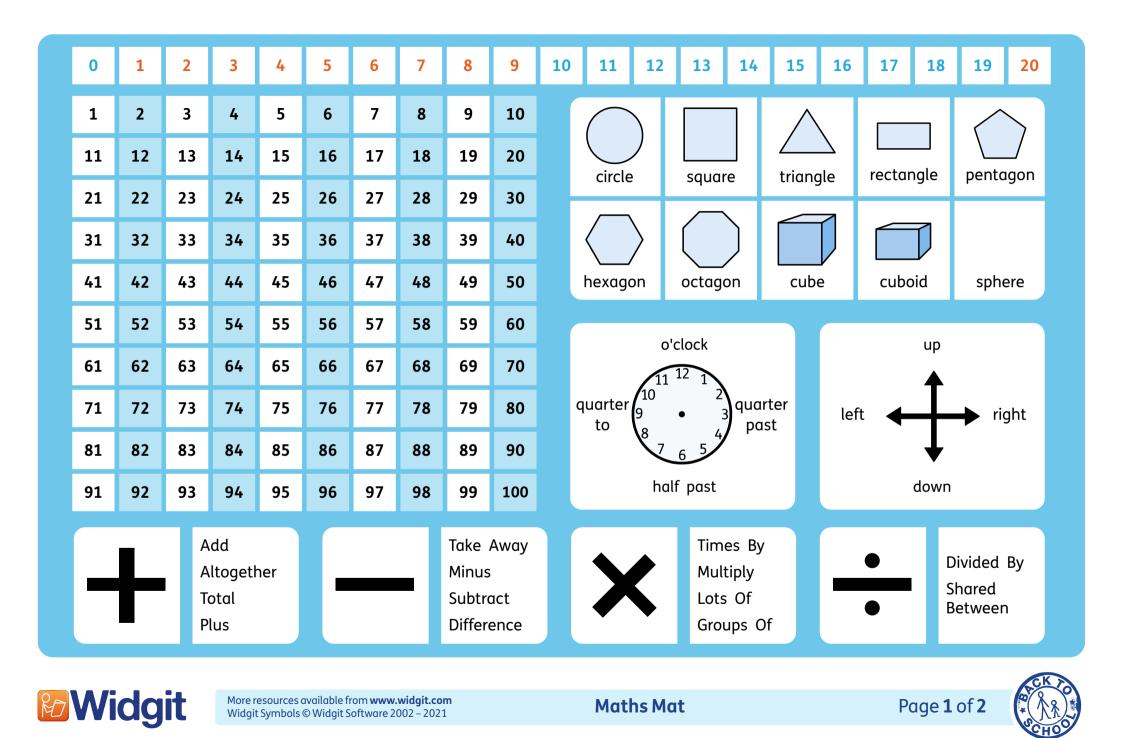












1	2	3	4	5	6
1 x 0 = 0 1 x 1 = 1 1 x 2 = 2 1 x 3 = 3 1 x 4 = 4 1 x 5 = 5 1 x 6 = 6 1 x 7 = 7 1 x 8 = 8 1 x 9 = 9 1 x 10 = 10 1 x 11 = 11 1 x 12 = 12	2 x 0 = 0 2 x 1 = 2 2 x 2 = 4 2 x 3 = 6 2 x 4 = 8 2 x 5 = 10 2 x 6 = 12 2 x 7 = 14 2 x 8 = 16 2 x 9 = 18 2 x 10 = 20 2 x 11 = 22 2 x 12 = 24	3 x 0 = 0 3 x 1 = 3 3 x 2 = 6 3 x 3 = 9 3 x 4 = 12 3 x 5 = 15 3 x 6 = 18 3 x 7 = 21 3 x 8 = 24 3 x 9 = 27 3 x 10 = 30 3 x 11 = 33 3 x 12 = 36	$4 \times 0 = 0$ $4 \times 1 = 4$ $4 \times 2 = 8$ $4 \times 3 = 12$ $4 \times 4 = 16$ $4 \times 5 = 20$ $4 \times 6 = 24$ $4 \times 7 = 28$ $4 \times 8 = 32$ $4 \times 9 = 36$ $4 \times 10 = 40$ $4 \times 11 = 44$ $4 \times 12 = 48$	$5 \times 0 = 0$ $5 \times 1 = 5$ $5 \times 2 = 10$ $5 \times 3 = 15$ $5 \times 4 = 20$ $5 \times 5 = 25$ $5 \times 6 = 30$ $5 \times 7 = 35$ $5 \times 8 = 40$ $5 \times 9 = 45$ $5 \times 10 = 50$ $5 \times 11 = 55$ $5 \times 12 = 60$	$6 \times 0 = 0$ $6 \times 1 = 6$ $6 \times 2 = 12$ $6 \times 3 = 18$ $6 \times 4 = 24$ $6 \times 5 = 30$ $6 \times 6 = 36$ $6 \times 7 = 42$ $6 \times 8 = 48$ $6 \times 9 = 54$ $6 \times 10 = 60$ $6 \times 11 = 66$ $6 \times 12 = 72$
7	8	9	10	11	12
$7 \times 0 = 0$ $7 \times 1 = 7$ $7 \times 2 = 14$ $7 \times 3 = 21$ $7 \times 4 = 28$ $7 \times 5 = 35$ $7 \times 6 = 42$ $7 \times 7 = 49$ $7 \times 8 = 56$ $7 \times 9 = 63$ $7 \times 10 = 70$ $7 \times 11 = 77$ $7 \times 12 = 84$	$8 \times 0 = 0$ $8 \times 1 = 8$ $8 \times 2 = 16$ $8 \times 3 = 24$ $8 \times 4 = 32$ $8 \times 5 = 40$ $8 \times 6 = 48$ $8 \times 7 = 56$ $8 \times 8 = 64$ $8 \times 9 = 72$ $8 \times 10 = 80$ $8 \times 11 = 88$ $8 \times 12 = 96$	$9 \times 0 = 0$ $9 \times 1 = 9$ $9 \times 2 = 18$ $9 \times 3 = 27$ $9 \times 4 = 36$ $9 \times 5 = 45$ $9 \times 6 = 54$ $9 \times 7 = 63$ $9 \times 8 = 72$ $9 \times 9 = 81$ $9 \times 10 = 90$ $9 \times 11 = 99$ $9 \times 12 = 108$	$10 \times 0 = 0$ $10 \times 1 = 10$ $10 \times 2 = 20$ $10 \times 3 = 30$ $10 \times 4 = 40$ $10 \times 5 = 50$ $10 \times 6 = 60$ $10 \times 7 = 70$ $10 \times 8 = 80$ $10 \times 9 = 90$ $10 \times 10 = 100$ $10 \times 11 = 110$ $10 \times 12 = 120$	11 x 0 = 0 11 x 1 = 11 11 x 2 = 22 11 x 3 = 33 11 x 4 = 44 11 x 5 = 55 11 x 6 = 66 11 x 7 = 77 11 x 8 = 88 11 x 9 = 99 11 x 10 = 110 11 x 11 = 121 11 x 12 = 132	$12 \times 0 = 0$ $12 \times 1 = 12$ $12 \times 2 = 24$ $12 \times 3 = 36$ $12 \times 4 = 48$ $12 \times 5 = 60$ $12 \times 6 = 72$ $12 \times 7 = 84$ $12 \times 8 = 96$ $12 \times 9 = 108$ $12 \times 10 = 120$ $12 \times 11 = 132$ $12 \times 12 = 144$

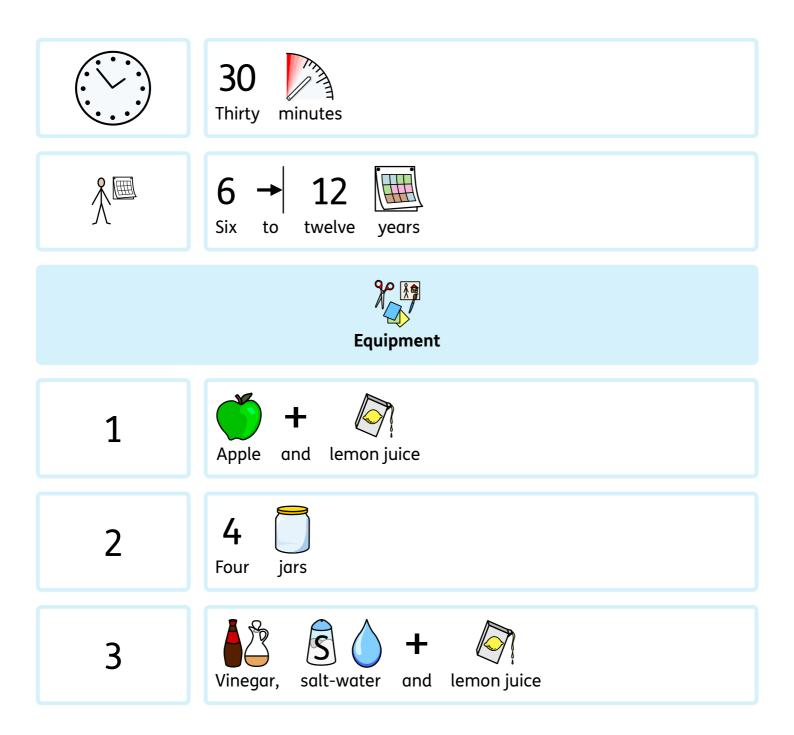


Maths Mat



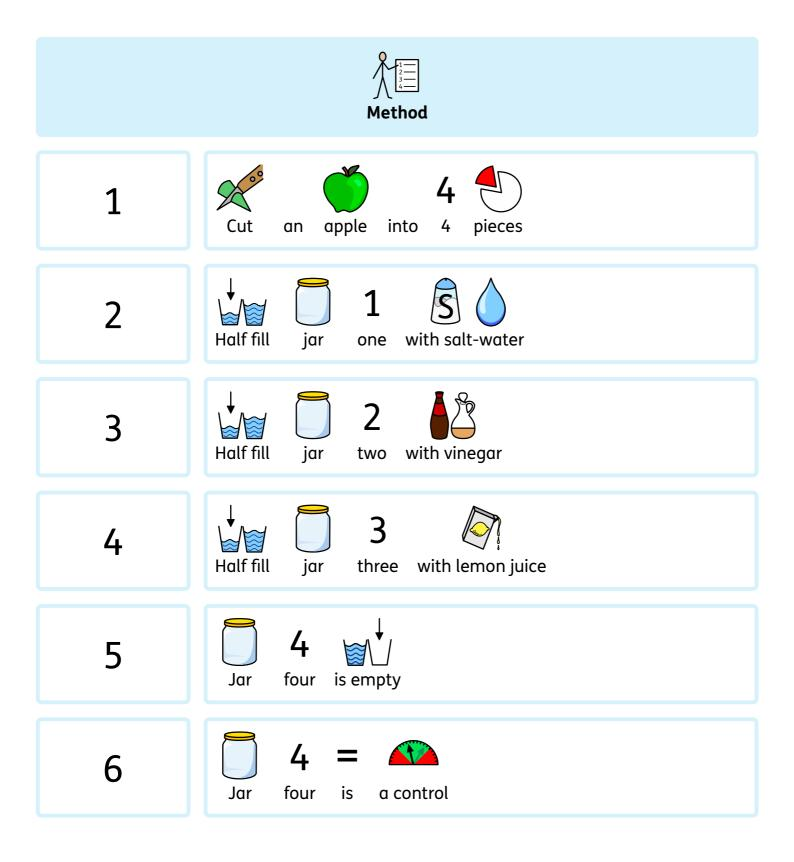
Science Experiment: Apple Decay







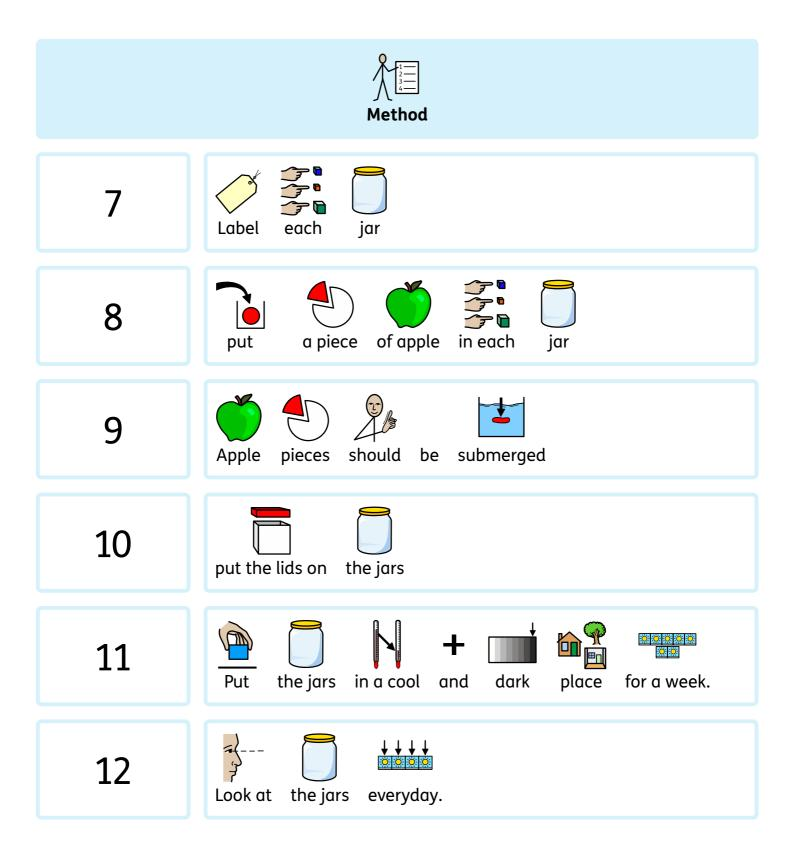






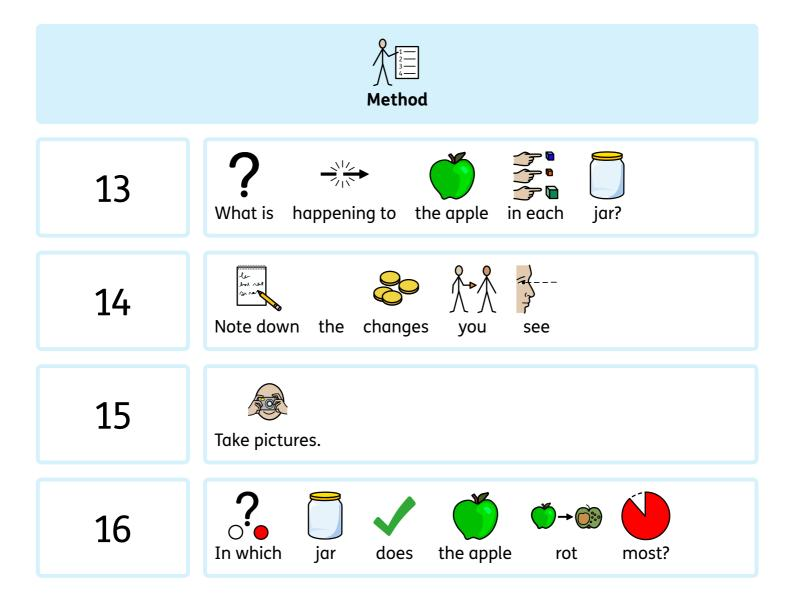
Page 2 of 6









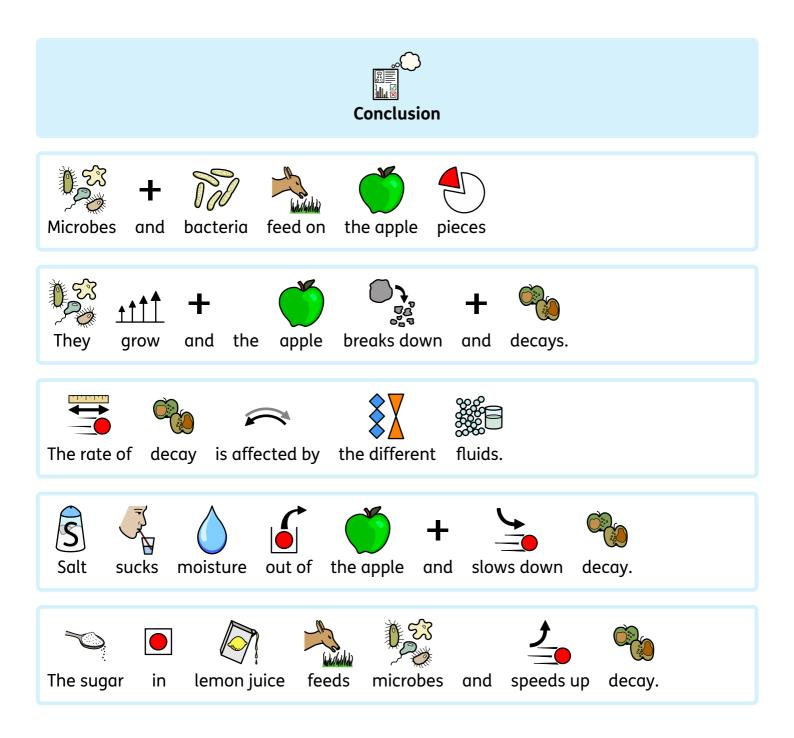




Page 4 of 6

Science Experiment: Apple Decay

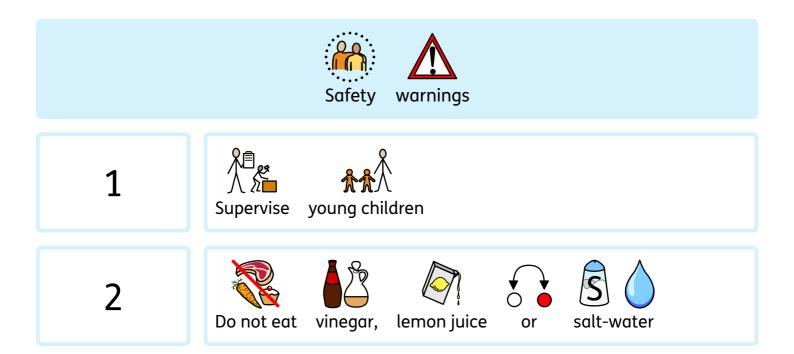






Science Experiment: Apple Decay

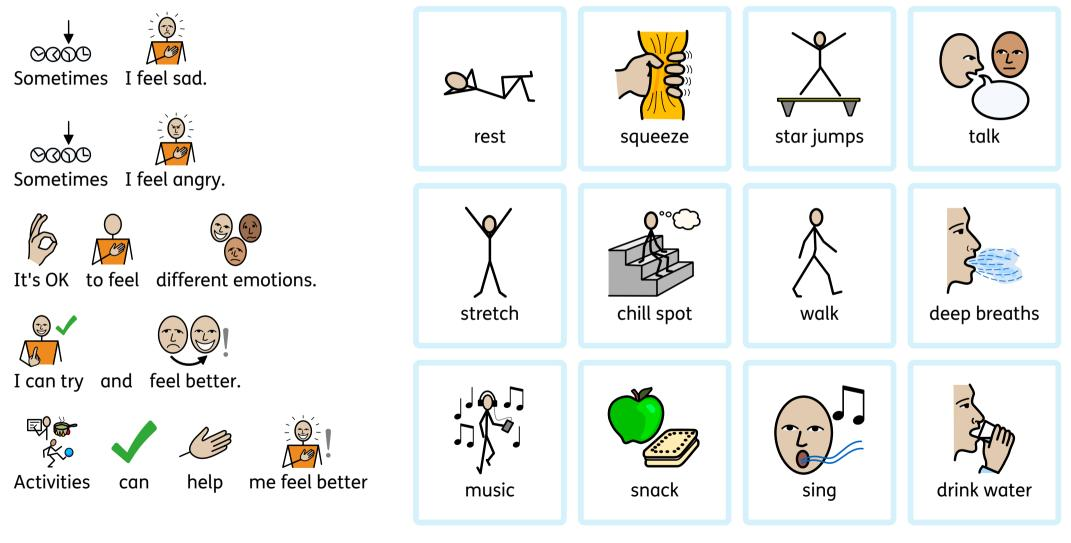




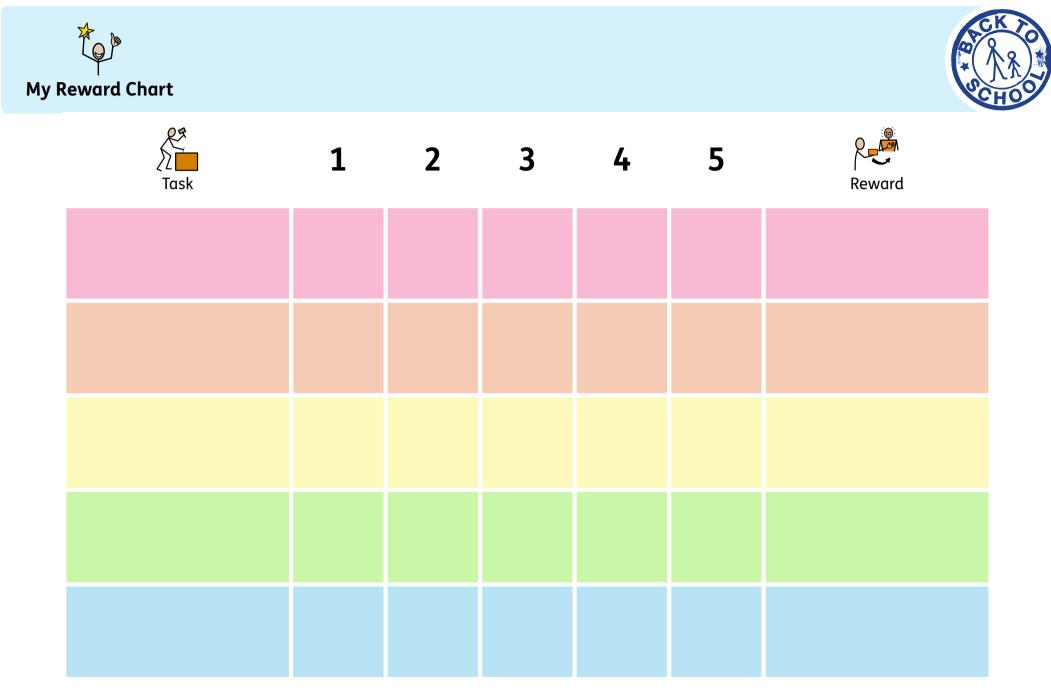













Widgit

More resources available from **www.widgit.com** Widgit Symbols © Widgit Software 2002 – 2021





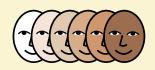




Design personalised symbol materials to print

This resource pack was created using InPrint 3.

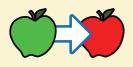
With access to over 20,000 Widgit Symbols, 100s of editable templates and a range of powerful design features, InPrint 3 customers can edit and amend all ready made resources, customise symbols and content, as well as create their own visual supports.



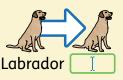
Change Skin Tone Change the skin tones of any symbol to make your materials more personal.



Add Yor Own Pictures Personalise your materials by adding images from your computer or the web.



Change Symbol Colour Tweak the colour of any Widgit Symbol to make your content more relevant.



Change Symbol Text Edit the text beneath a symbol to make your content more specific or personal.



You have downloaded a PDF of the resources.

Would you like to edit these PDF Resources? If you subscribe to InPrint 3 (IP3), and download the IP3 version of the resources, you can edit or tailor the content to meet your needs.



Not an InPrint 3 subscriber? Find out more by visiting www.widgit.com/inprint3