

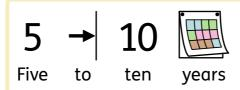


Create your own Easter card











Equipment







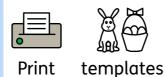
4

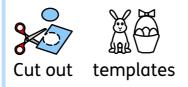




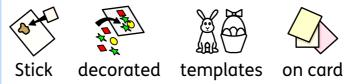
Create your own Easter card













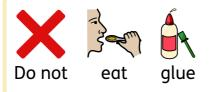
Create your own Easter card





1





7












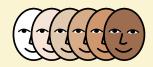




Design personalised symbol materials to print


This resource pack was created using InPrint 3.

With access to over 20,000 Widgit Symbols, 100s of editable templates and a range of powerful design features, InPrint 3 customers can edit and amend all ready made resources, customise symbols and content, as well as create their own visual supports.



Change Skin Tone

Change the skin tones of any symbol to make your materials more personal.



Change Symbol Colour

Tweak the colour of any Widgit Symbol to make your content more relevant.



Add Yor Own Pictures

Personalise your materials by adding images from your computer or the web.



Change Symbol Text

Edit the text beneath a symbol to make your content more specific or personal.



You have downloaded a PDF of the resources.

Would you like to edit these PDF Resources?

If you subscribe to InPrint 3 (IP3), and download the IP3 version of the resources, you can edit or tailor the content to meet your needs.



Not an InPrint 3 subscriber?
Find out more by visiting
www.widgit.com/inprint3